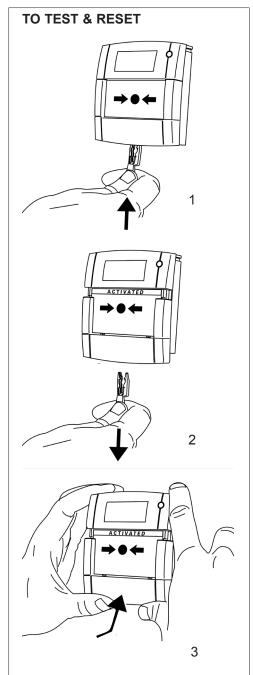
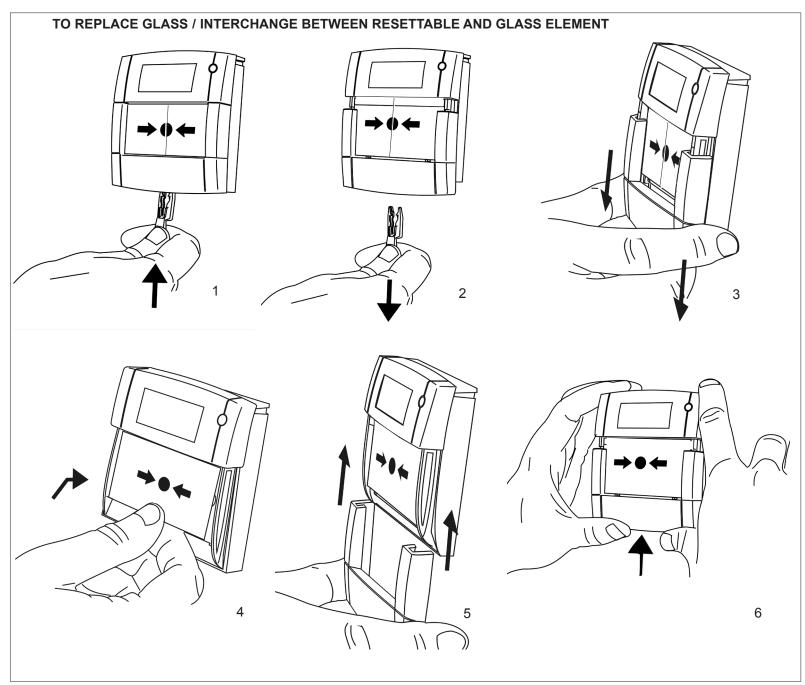


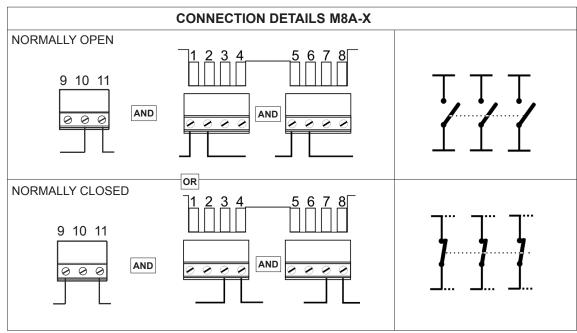
INSTALLATION INSTRUCTIONS FOR THE MANUAL TRIPLE POLE CALL POINT MODEL M8A

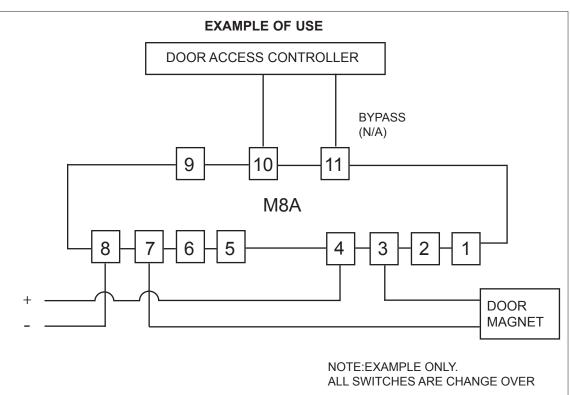






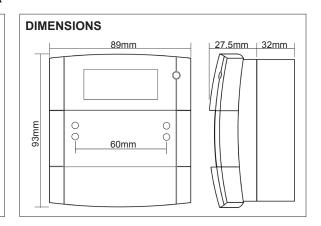
INSTALLATION INSTRUCTIONS FOR THE MANUAL TRIPLE POLE CALL POINT MODEL M8A



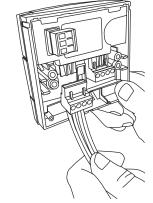


- **M** in the code (left) represents manual call point,
- 8 model Type (Triple pole),
- A normal (not savwire),
- **X** represents the final digits of the part number, which indicate colour, electrical version, mounting options and element type.

eg M8A –G000SF = (Green, Clean contact, Surface, Flexible element)



PUSH FIT CONNECTOR



After wiring the terminal connector, plug into the appropriate position, see connection details (left).



KAC ALARM COMPANY LIMITED, Thornhill Road, Redditch, Worcestershire, England. B98 9ND.

MCP8

TECHNICAL DATA



30VDC Max



2A Max



IP24D



180g



 -10^{0} C to 55^{0} C



Green, Ral 6016



Important Notes; -Please do not over tighten fixing screws.

The use of lubricants, cleaning solvents or petroleum based products should be avoided.